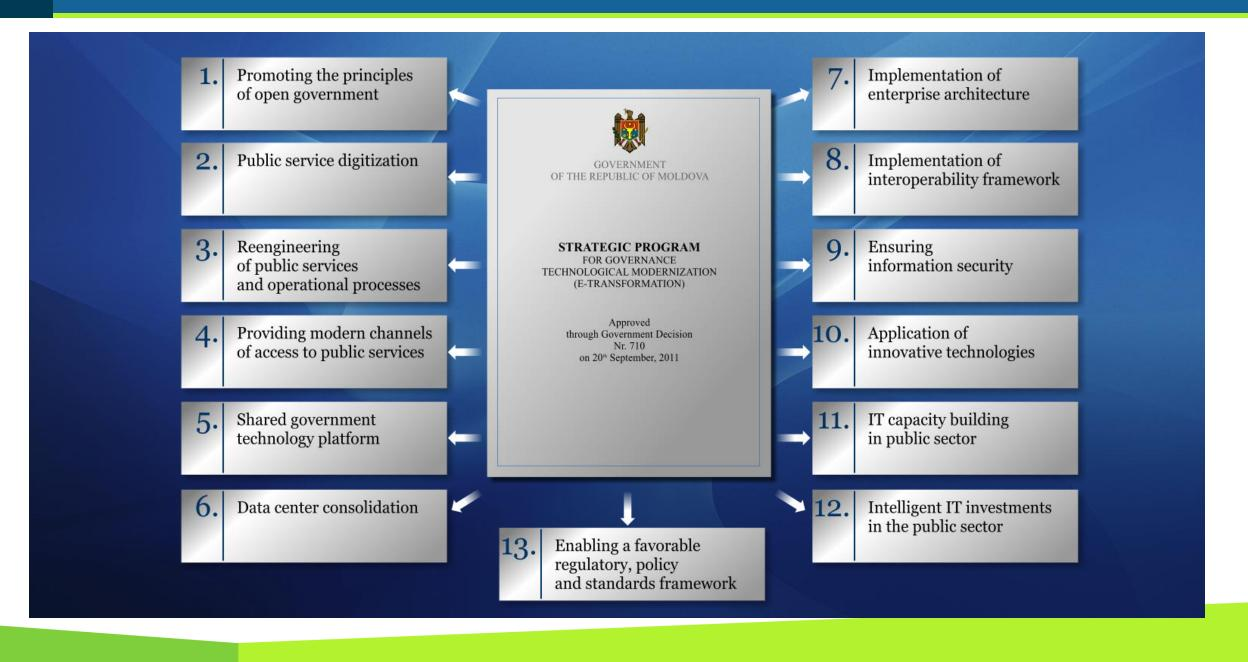


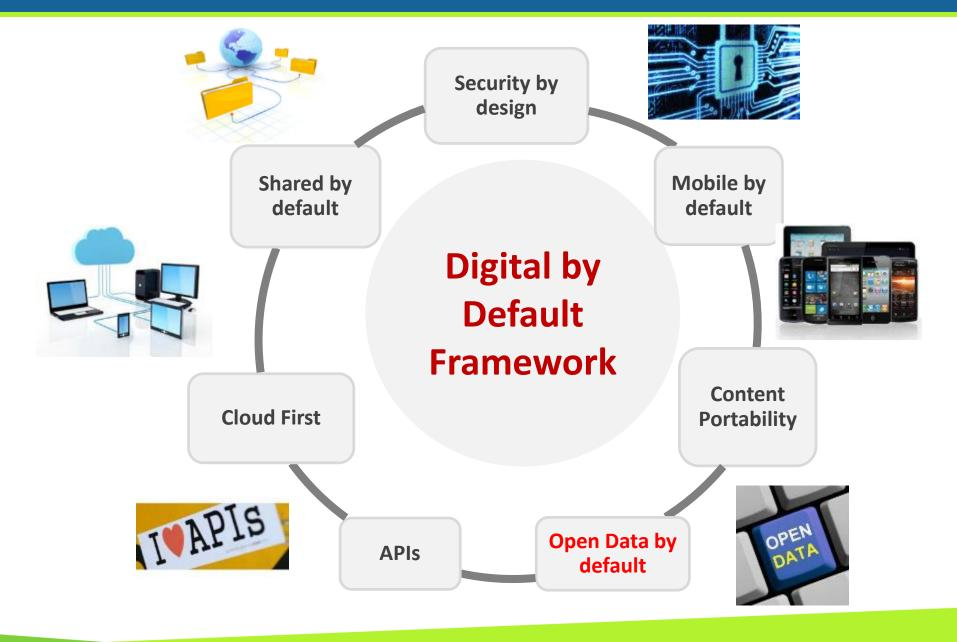
REPUBLIC OF MOLDOVA E-GOVERNANCE AND OPEN DATA EXPERIENCE



STRATEGIC PROGRAM FOR GOVERNANCE TECHNOLOGICAL MODERNIZATION 2011-2020



DIGITAL BY DEFAULT FRAMEWORK




E-GOVERNANCE PLATFORMS





GOVERNMENT PUBLIC SERVICES PORTAL

- One-stop shop for all public services;
- Information on more than 630 public services;
- 3. More than 160 electronic services are ready to be consumed.
- Average 2300 visitors per day






GOVERNMENT OPEN DATA PLATFORM




- 2. Reusable, machine readable data.
- 3. 899 datasets from 48 authorities
- 4. 29 applications created by community





 Communication with citizens through different communication channels

E-GOVERNANCE PLATFORMS





GOVERNMENT IDENTITY SERVICE

- Strong authentication for all connected information systems
- 2. Single sign-in/sign-out
- All qualified electronic signature types supported
- 4. Supports Mobile ID
- 5. About 40 IT systems integrated





- 1. Gives electronic documents or transactions legal force
- All qualified electronic signature types supported, including Mobile ID
- 3. Simple technical interfaces
- 4. About 45 IT systems integrated





- 1. Accessible electronic signature for everyone
- 2. Accessible to over 90% of mobile subscribers
- 3. Simple way to sign documents online!
- 4. More than 60 000 subscribers
- Circa 130 000 signatures per month

E-GOVERNANCE PLATFORMS





GOVERNMENT INTEROPERABILITY PLATFORM

- Facilitates data
 exchange between
 authorities in a
 unified technical and
 contractual way
- About 60 integration projects involving 21 authorities





- Get the computational resources in minutes!
- 2. No lengthy procurement processes!
- Secure, reliable, always available!
- 4. Hosts about 30 authorities

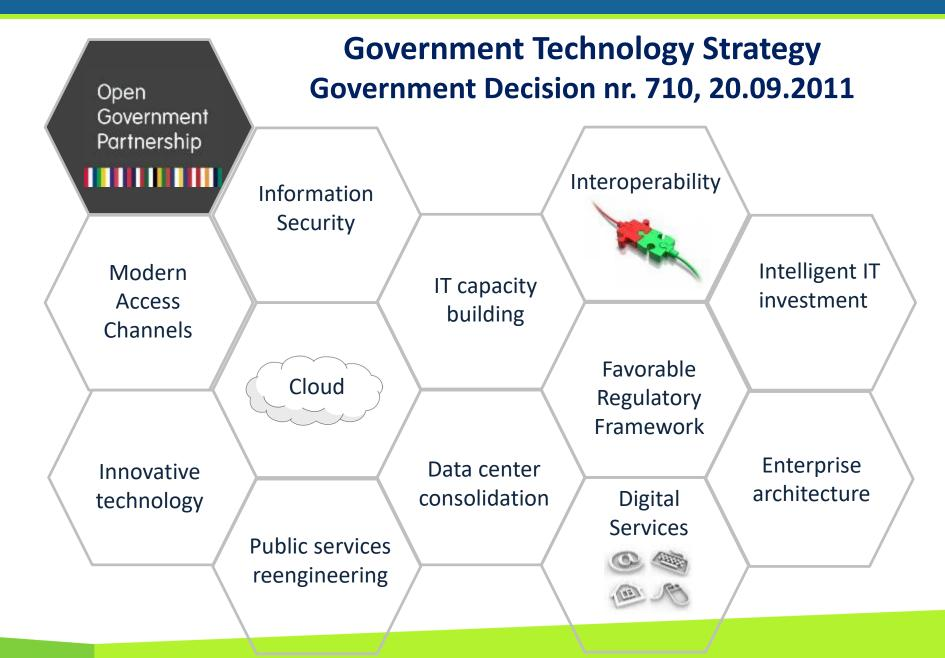




GOVERNMENT PAYMENT SERVICE

- 1. Facilitates payments for public services
- All payment tools are supported, including bank cards, internet banking, cash
- 3. All banks, cash-in terminals and post offices are connected.
- 4. Over 2 million transactions
- Over 400 million MDL paid to state budget

OPEN GOVERNANCE AS PART OF OUR MANDATE



STARTING THE JOURNEY



2010-2011

STRONG OWNERSHIP AND COMMITMENT ON BOTH SIDES



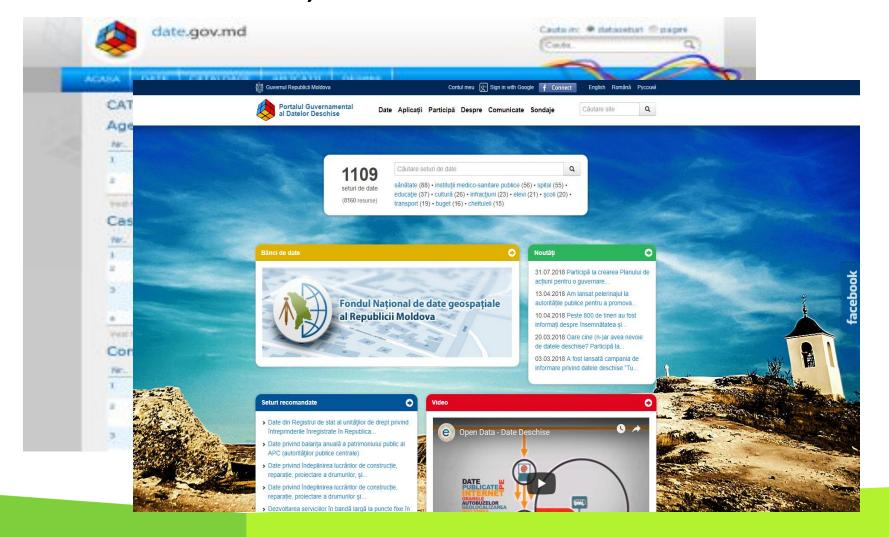
WORLD BANK as the main driver donor for Open Data & Open Governance efforts consolidation



THE GOVERNMENT OF MOLDOVA enabling and pushing OD and OD-based innovations through legal and institutional framework adjustment measures

OPEN DATA PORTAL: THE DATA TREASURY

Open Data Portal: www.date.gov.md – launched in April 2011 Makes public data really public! Contains reusable, machine readable data.



1109 datasets 8160 resources

46 OD coordinators from CPA posting data

Over 3.5 Mln downloads

OD Catalogues

OD Methodology

27 Apps on the portal

MILESTONES





Continue and Annual Agrantia and Annual Agrant

April

May

June

July

olici@Aold

December

2011

Launching the OD Portal

User Operation Guide

Prime-Minister's Directive

First app contest

Launching



Version 2.0 of Portal www.date.gov.md

Hans Rosling - OD benefits demo session

OPEN DATA: CHALLENGES

Supply Side:

- resistance to opening public data for reuse
- Lots of data is on paper, low level of data digitization
- Lots of public data available for visualizations, but not for bulk download and reuse free of charge
- Most of structured public data is held by state enterprises, which offer information as a paid service
- Lack of open data standards and data managements skills among public servants

Demand Side:

 insufficient awareness of the value of open data and limited skills to use it among journalists, business, citizens, public servants etc.

INSTITUTIONALIZING OPEN DATA IN MOLDOVA



April 2011 – **Open Data Directive Nr. 1**, signed by Prime Minister, ministries to release at least 3 datasets monthly;

Slow pace of publishing data February 2012 → Open Data Directive Nr. 2 signed by Prime Minister, establishing an Open Data Focal Points in each ministry, responsible for publishing open data on date.gov.md

December 2012 – Parliament passed the Law on public sector information reuse, which set the conditions for accessing and reusing public sector information **(open data license)**.

OPEN GOVERNMENT ACTION PLAN CONSULTATIONS



OPEN INNOVATION WEEK, MAY 2012



ABC of Open Data

BAROMETRU

ASIMILAREA PRODUSELOR LANSATE ÎN CADRUL AGENDEI DE **e-TRANSFORMARE** Situația la 1 aprilie 2014



egov.md

Facebook.com/datedeschise @eGovCenterMD @DateGovMD Scurt ghid de accesare a datelor guvernamentale deschise



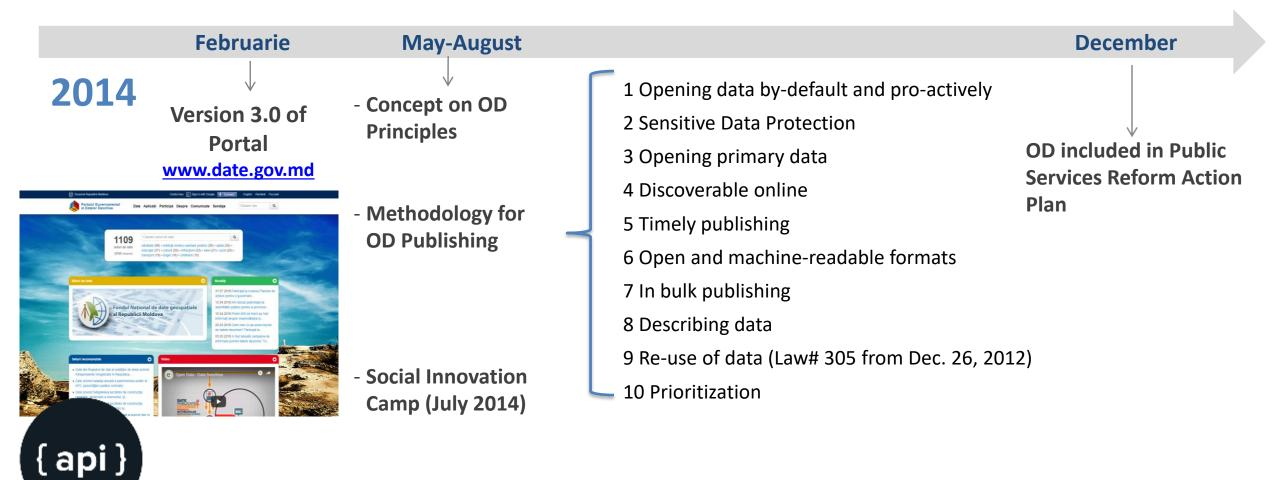


MILESTONES: 2013 - OPEN GOVERNMENT PARTNERSHIP



In March 2013 the Government of Moldova was awarded by Open Government Partnership in Eastern Partnership Countries and Russia, Transparency International Ukraine and British Embassy in Kyiv In recognition of the Government of Moldova contribution to the implementation of the Open Government Partnership

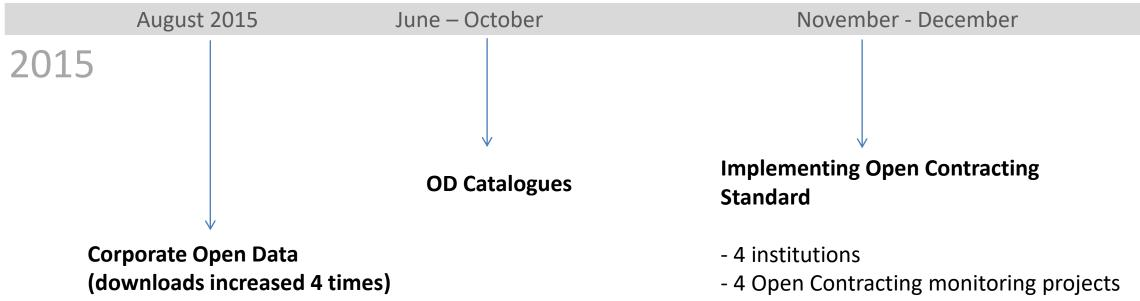
MILESTONES



MILESTONES







Training, Social Innovation week, Boots for Journalists

OPEN CORPORATE DATA





MILESTONES



Institutional reform. The strategy of public administration reform.

2016-2017

Embedded OD
OD Institutional Catalogues

SmartCity and Anti-Corruption Hackathons

Implementing Open Contracting Standard

6 institutions

Assessment

- Champions among authorities in publishing datasets:
 - Ministry of Health
 - Ministry of Interiors
 - National Statistics Bureau
 - Ministry of Economy
 - State Tax Service
 - Ministry of Education

APPLICATIONS BASED ON OPEN DATA



Open Procurement





Open Foreign Aid



Open Legislation



Open Statistics



Open Geoportal

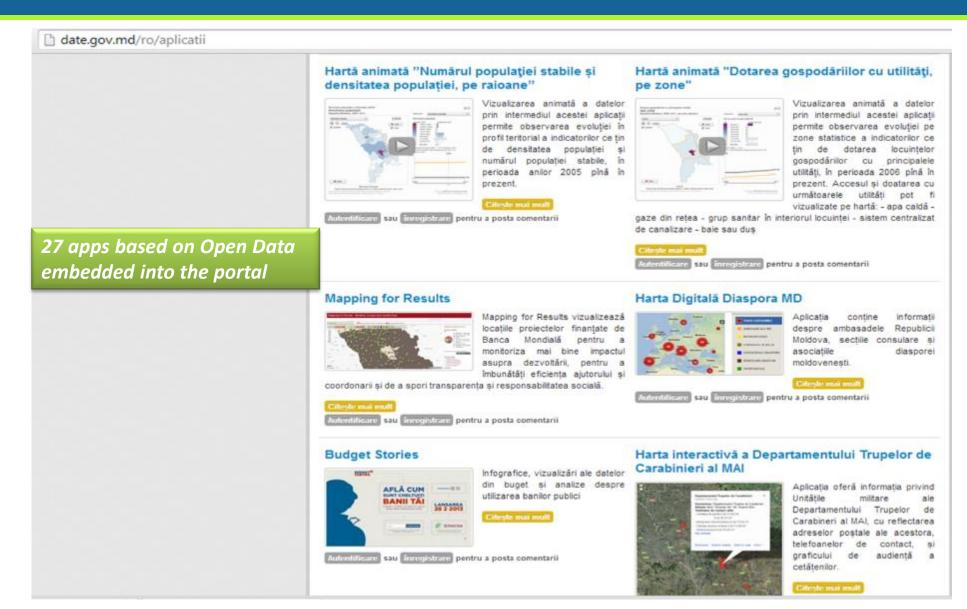








APPLICATIONS BASED ON OPEN DATA INCLUDED IN OD PORTAL



OPENMONEY.MD



Beneficiarii reali ai contractelor publice

208075

220472

1 Instituții **3860**

Instituții, companii, persoane...

Caută!

Top Companii 2015 - 2016	
Denumirea	Suma contractelor (MDL)
Societatea cu Răspundere Limitată DITA ESTFARM	922,912,781.21
ÎNTREPRINDEREA MUNICIPALĂ DIRECȚIA LOCUINȚE A PRIMARIEI MUNICIPIULUI CHIȘINĂU	428,471,240.54
Întreprinderea cu Capital Străin societatea cu răspundere limitată LUKOIL-Moldova	420,580,513.79

Top Instituții 2015 - 2016	
Denumirea	Suma contractelor (MDL)
MINISTERUL EDUCATIEI SI TINERETULUI	1,902,065,020.51
Agentia Medicamentului Si Dispozitivelor Medicale	964,441,705.79
Administratia De Stat A Drumurilor	597,302,124.74
Ministerul Sănătății Și Protecției Sociale	597,288,892.83

- real beneficiaries of public procurement contracts
- top companies, services, product types, government agencies
- automatic detection of suspicious relationships.

BUDGETSTORIES.MD - FIND OUT HOW YOUR MONEY IS SPENT!





Q Search GO

Like Tweet SHARE



BOOST Initiative
By Country
Tools and Resources
BOOST Data Lab
Budget Work Map

Moldova - Databases

DATA LINKS

- Interactive Tables (English)
- Interactive Table (Romanian)
- Download entire dataset (Excel, 79.48 MB) -Expenditures 2012-2015 (English)
- Download entire dataset (Excel, 94.57 MB) -



Photo: © World Bank

HIGHLIGHTS

- First country in the world to publish the entire BOOST expenditure dataset in one consolidated Excel file.
- Very detailed expenditure database, including school level data on yearly basis since 2005.
- Yearly updated, curated and disseminated by the Government of Moldova.

INTRO OFFICIAL REPORTS CIVIL SOCIETY GROUPS BUDGET CALENDAR HIGHLIGHTS BOOST AT A GLANCE

The Moldova BOOST government expenditure database was constructed on the basis of treasury data provided to the World Bank



Date Aplicații Participă Despre Comunicate Sondaje

Căutare site

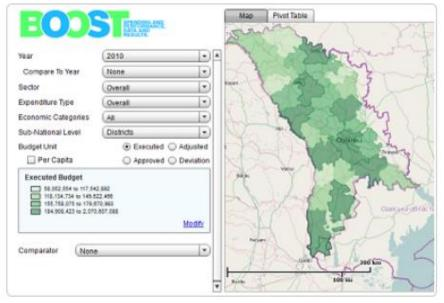
Q

Acasă » Aplicații

Aplicații

- GenderPulse
- Openmoney.md
- > IDNO.MD
- > Bizzer.md
- Official Alert
- > Laetaj.md
- Harta Digitala MAIA
- Harta animată "Evacuarea substanţelor poluante în aerul atmosferic"
- Harta animată "Efectivul animalelor în gospodăriile de toate categoriile"
- Calculatorul speranţei de viaţă

Web BOOST



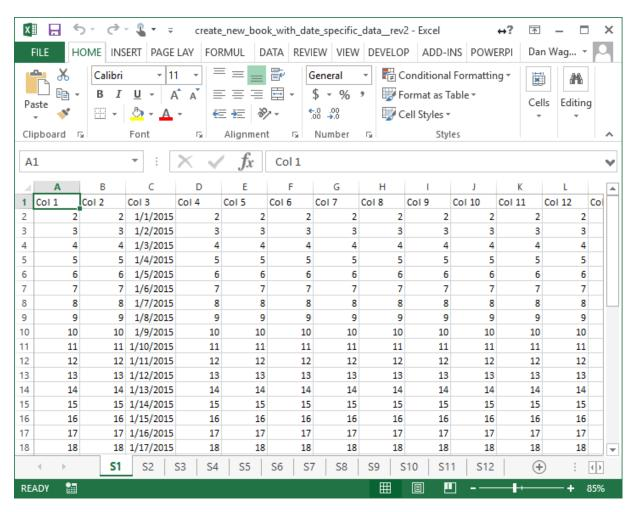
Aceasta aplicatie prezinta Bugetul Public National in format web.

Grupuri: Finante si Buget

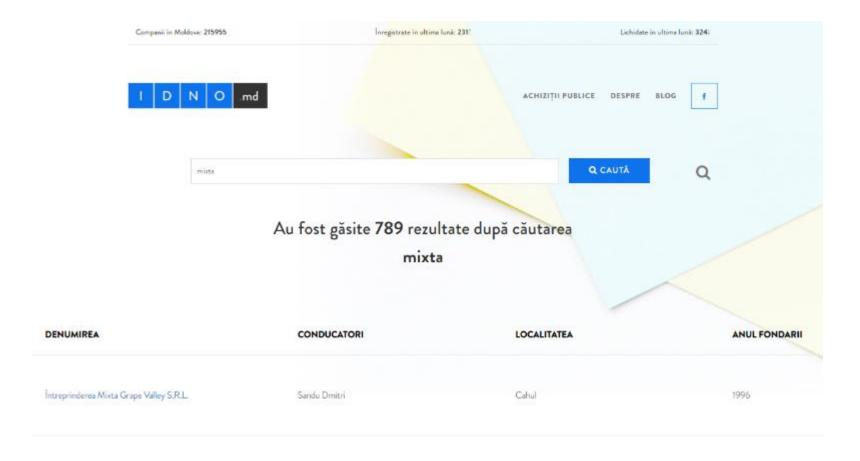
Cuvinte cheie: finanțe buget cheltuieli publice



From this:

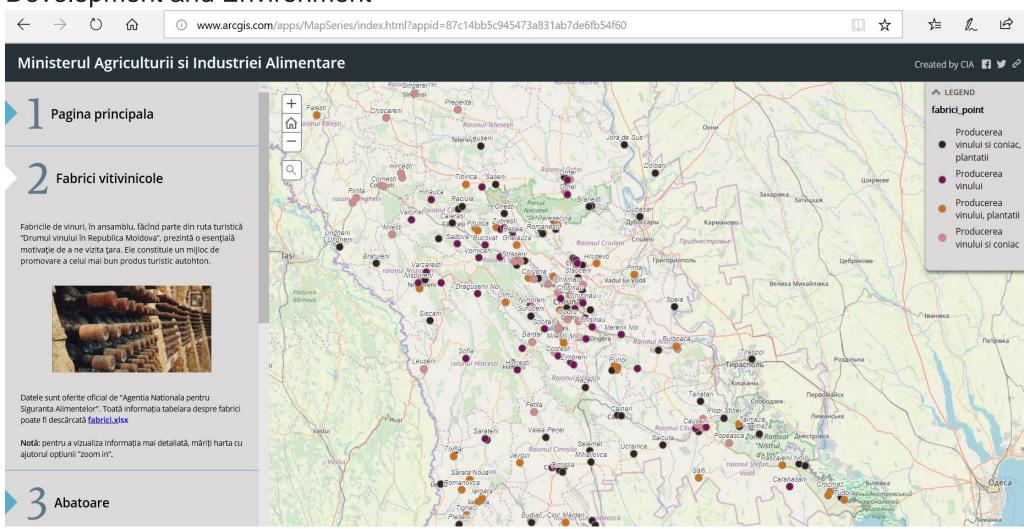


To this:



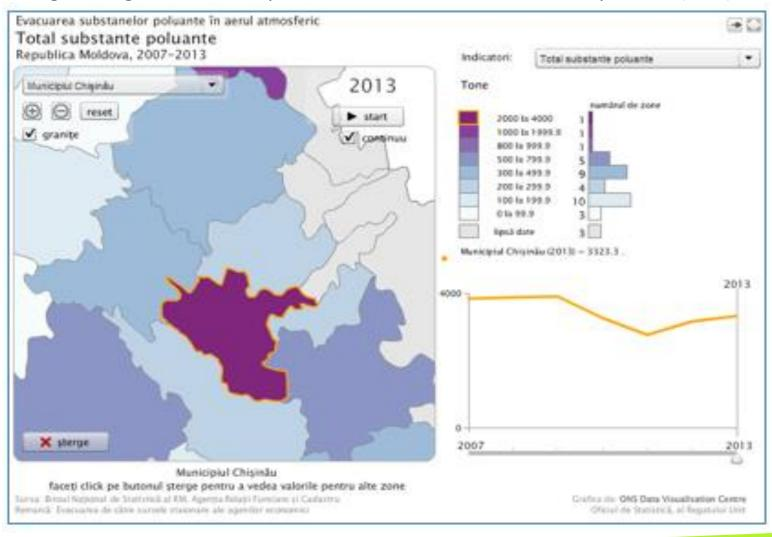
DIGITAL MAP OF AGRICULTURE AND FOOD INDUSTRY

Digital map showing statistics collected by the Ministry of Agriculture, Regional Development and Environment



ANIMATED MAP "POLLUTANT EMISSIONS INTO THE ATMOSPHERIC AIR"

allows you to monitor the territorial evolution of indicators related to the emission of pollutants into the air, including solid, gaseous and liquid substances, from 2007 to the present (BNS).



THANK YOU!

Contact information: E-mail: igor.bercu@egov.md









